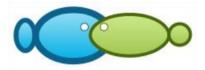
# The growth model of Eucheuma cottonii cultivated in Karimunjawa Islands, Indonesia by Dian Wijayanto

Submission date: 21-May-2022 04:52AM (UTC+0700) Submission ID: 1840925894 File name: cheuma\_cottonii\_cultivated\_in\_Karimunjawa\_Islands,\_Indonesia.pdf (427.25K) Word count: 3379 Character count: 18291



## The growth model of *Eucheuma cottonii* cultivated in Karimunjawa Islands, Indonesia

Dian Wijayanto, Azis N. Bambang, Ristiawan A. Nugroho, Faik Kurohman

Faculty of Fisheries and Marine Science, Universitas Diponegoro, Semarang, Indonesia. Corresponding author: D. Wijayanto, dianwijayanto@gmail.com

**Abstract**. Seaweed cultivation has a strategic role in fisheries development in Indonesia. Indonesia is the second largest seaweed producer in the world. Seaweed cultivation is relatively easy and low-cost. Therefore, there are many coastal communities in the small islands that culture it, including in Karimunjawa Islands. Thus, seaweed cultivation has a large contribution to the economy of coastal communities. The most cultivated species of seaweed in Indonesia is *Eucheuma cottonii*. The purpose of our research was to develop the growth model of *Eucheuma cottonii* cultivated in Karimunjawa Islands. We used 9 (nine) observation (basket) units that were measured the growth weekly for 42 days. Our research location was on the coastal waters of Kemojan Village, Karimunjawa Islands. This research has proven that the polynomial growth model, the growth of *E. cottonii* follows the equation: Y = -0.29t2 + 49.73t + 1969.3 (R<sup>2</sup> = 0.9967) that Y is the biomass of seaweed and t is the day of culture. This growth model can be used to estimate the seaweed biomass and profit related to the harvest time. **Key Words**: *Eucheuma cottonii*, Karimunjawa Islands, growth, polynomial, linear, exponential.

#### 3

**Introduction**. Aquaculture has a strategic role in development of Indonesia (including seaweed culture), that is related to food security, employment, economic growth and poverty reduction. Indonesia is one of the major contributors to growth in aquatic plant **to**pduction in the world. Indonesia produces mainly *Eucheuma* sp. (FAO 2016; Buschmann et al 2017; Wijayanto et al 2020).

At the present, seaweed is used for multiple appletions and a broad variety of products. Seaweed products are used for fresh food, food additives, nutraceuticals, fertilizers, biofuels, cosmetics and medicines (Sutharsan et al 2014; El-Din 2015; Hernández-Herrera 2018; Uthirapandi et al 2018). In food industry, seaweed is used for deserts, ice-creams, concentrated milk, pasta, processed meats, sauces and Chinese soups, beer, soy milk, animal feed, dietetic drinks, and jams. Seaweed is also used for toothpaste, shampoo, and skin-care creams. In pharmaceuticals industry, seaweed is used for paper making (Machmud et al 2014). Seawed can also be utilized as energy sources or biofuel, bioplastic and biochemical (Akhtar et al 2014; Sunadji et al 2014; Ismail et al 2015).

The seaweed farming can improve the welfare of coastal and small islands communities, including in Karimunjawa Islands-Indonesia (Wijayanto et al 2020). Karimunjawa Islands is one of the famous marine tourism destinations in Indonesia. Karimunjawa Islands is also a marine protected area since 1986 based on the Decree of the Minister of Forestry (No. 123/Kpts-II/1986). Therefore, the development of seaweed culture is important for livelihood of local people. Without adequate livelihoods, so local people will tend to damage the environment and do not support conservation in Karimunjawa Islands.

Commercial eucheumoid cultivation has become a main source of livelihood for the coastal communities in developing countries (Wakibia et al 2011). The development seaweed farming has good prospect in Indonesia, because of several factors, i.e. extensive farming area, high demand, low cost, and jobs opportunity. Seaweed farmer is

AACL Bioflux, 2020, Volume 13, Issue 5. http://www.bioflux.com.ro/aacl also as an alternative livelihood to replace coral-miner, and mangrove logger (2 mroni 2018). Women can also take part in seaweed farming. Seaweed farming has positive impact on the socio-economic status of women cultivators. Seaweed farming in developing countries is usually a small-scale business family (Hussin & Khoso 2011).

Seaweed is easy to be cultivated and use simple-inexpensive technology. So, it is suitable and easily adapted by coastal communities who have limited capital power (Rahim 2018). In developing countries, seaweed farming is usually located in the coastal and pond. Seaweed cultivation can also be done using the polyculture method, for example with shrimp and milkfish (Yala et al 2017). *Gracilaria* sp. can increase shrimp productivity (Izzati 2011).

It is important to develop the growth model of seaweeds. Seaweed growth models can be estimated using mathematical modeling to optimize the profit of seaweed culture. Mathematical modeling has been widely used for the production optimization including in aquaculture (Wijayanto et al 2017a, b; Wijayanto et al 2018). The purpose of our research was to develop the growth model of *E. cottonii* cultivated in Karimunjawa Islands. By understanding its growth function, therefore production and profit of seaweed cultivation can be projected.

#### Material and Method

**Research location**. Research location was on coastal waters of Kemojan village, Karimunjawa Islands (Figure 1) near the local seaweed farms. Local seaweed farmers use the longline method. Our research was conducted in June to July 2019.



Figure 1. The research location.

**Research material**. In this research, we used *E. cottonii*. This seaweed was placed in basket-longline, so that it was not eaten by herbivore animals, including sea turtles and *Siganus* sp. We used 9 (nine) baskets (code of B1 to B9) and each basket was planted with seaweed weighing between 1625 and 1647 g with an average weight of 1637 g (Figure 2). The weight growth of seaweed on each observation unit was measured weekly for 42 days. We also measured water conditions weekly, including dissolved oxygen (DO), temperature, pH, and salinity using a portable multi-parameter water quality meter.

AACL Bioflux, 2020, Volume 13, Issue 5. http://www.bioflux.com.ro/aacl 2552

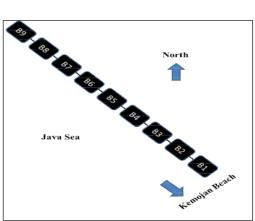


Figure 2. Basket of seaweed layout.

**Growth model**. Several studies have shown that the growth of seaweed is not linear. Surni (2014) has studied the growth of E. *cottonii* with linear and non-linear models (including exponential and polynomial models). Her research has proven that several non-linear models have a higher  $R^2$  than linear models. Our research used several models, i.e. exponential, linear and polynomial growth model.

a) Exponential model:  $Y = a. e^{b.t}$ 

b) Linear model: Y = c + d.t

c) Polinomial model:  $Y = e + f.t + h.t^2$ 

where: Y is the weight of seaweed (g);

t is time of culture (day);

a, b, c, d, e, f and h are constants.

**Result and Discussion**. Karimunjawa Islands consist of 27 islands, including Karimunjawa Island and Kemojan Island as the biggest islands. In Kemojan Island, most people work as farmers (agriculture), fishermen and seaweed farmers. Tourism-based businesses have not developed on Kemojan Island and this is in contrast to Karimunjawa Island. Therefore, the development of seaweed culture is important for Kemojan Island people for their livelihood.

**Water quality**. Water quality affects the survival and growth of aquatic biota, including seaweed. At the site of research, DO was in the range of 6.9 to 7.8 ppm while the requirements of *E. cottonii* cultivation are more than 4 ppm (Supriyantini et al 2017). Water temperature was in the range of 28.0 to 31.5°C while the requirements of *E. cottonii* cultivation are 24 to 32°C (BSN 2011). Similarly, for pH of 7.0 to 8.5 that it was in accordance with the eligibility requirements for *E. cottonii* cultivation (BSN 2011; Limi et al 2018). Water salinity was in the range of 35 to 39‰ which is indeed natural.

According to Hasyim et al (2012), the best location for seaweed culture is coastal waters with suitable requirements for total suspended solid (TSS), sea surface temperature (SST), and area with calm water that is sheltered from waves, strong currents and predators. According to Zamroni (2012), seaweed farmer select the seaweed farm area with consideration of: (1) location protected from large waves, (2) nutrient-rich waters, (3) pollution-free waters, and (4) close to the beach to save costs. According to Nursidi et al (2017), environmental waters in the diversity season are not ideal for seaweed cultivation because seaweed growth is not optimal. Climate change is also affecting the production of seaweed culture (Amri & Arifin 2016). High sedimentation can reduce seaweed farming production (Limi et al 2018). Karimunjawa Islands have high biodiversity, both in the mangrove, seagrass and coral reef ecosystems (BTNKJ 2019). Karimunjawa Islands is also far from sources of industrial pollution. So, seaweed cultivation in Karimunjawa has no problems related to water quality. The location of

AACL Bioflux, 2020, Volume 13, Issue 5. http://www.bioflux.com.ro/aacl seaweed cultivation in Kemojan Island is also in accordance with the zonation of conservation in Karimunjawa Islands.

**Growth model.** Seaweed (*E. cottonii*) culture in Karimunjawa islands are harvested in 30-65 days with average of 42 days (Wijayanto et al 2020). According to Zamroni (2018), seaweeds in Serewe Bay (Lombok Island, Indonesia) are mostly harvested for 30 days due to the limited working capital of seaweed farmers. In this research, *E. cottonii* growth can be seen in Table 1. In 42 days, seaweed grevo with an average weight gain of 1,871 g or 114% of the initial weight. According to Yala et al (2017), the growth increment of *E. cottonii* can reach 1,142% or 11 times from the initial weight in polyculture with *Penaeus vannamei* and *Chanos chanos*.

The growth of *E. cottonii* (g)

Table 1

Days	B1	B2	B3	B4	B5	B6	B7	B8	B9	Average
0	1632	1633	1644	1637	1640	1625	1647	1644	1634	1637
7	1867	1871	1814	1769	1903	1965	1911	1869	1867	1871
14	2119	2176	2055	1991	2204	2336	2287	2119	2160	2161
21	3121	2819	2896	2244	3295	3115	3192	2282	2722	2854
28	3524	3064	3287	2383	3550	3615	3644	2420	2860	3150
35	3623	3394	3386	2736	3850	3885	4090	2561	3079	3400
42	3694	3594	3454	2815	4033	3968	4218	2603	3200	3509
$Y_{42} - Y_0$	2062	1961	1810	1178	2393	2343	2571	959	1566	1871

Using the data in Table 1, the growth model simulation was performed. Simulation results show that the growth of *E. cottonii* that is cultivated in the Karimunjawa Islands has the following growth models:

a) Exponential model:  $Y = 2080.6 e^{0.0137 t} (R^2 = 97.0\%)$ 

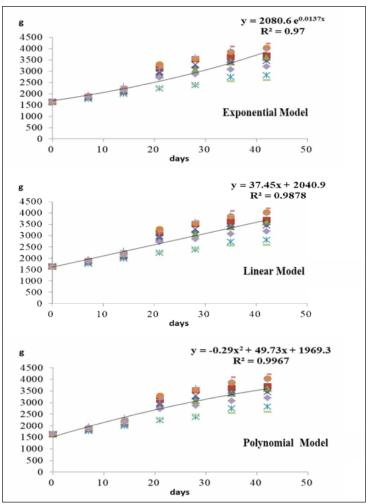
b) Linear model:  $Y = 2040.9 + 37.45 t (R^2 = 98.8\%)$ 

c) Polynomial model: Y = 1969.3 + 49.73 t - 0.29  $t^2$  (R<sup>2</sup> = 99.7%)

This research showed that the growth models produced can be used to predict the progress of seaweed weight, because  $R^2$  is relatively high. Even so, the growth of seaweed is also influenced by sufficient space to grow. If there is enough space to grow, the growth of seaweed will be optimal. The polynomial model has a greater  $R^2$  than the other two models. Thus, the polynomial model is the best model for predicting seaweed growth. Illustration of seaweed growth can be seen in Figure 2.

Seaweed growth models can be used to estimate production, revenue and profit. By using the equation:  $Yt = Yo + 49.73 t - 0.29 t^2$ , therefore the progress of seaweed biomass can be estimated. Notation of Yo is the initial weight of seaweed. Notation of t is the age (time) of cultivation (days). Notation of Yt is the weight of seaweed when t days. Seaweed growth models can be used for bioeconomic modeling. We have used the polynomial growth model as a basis for bioeconomic modeling in aquaculture, including for *Osphronemus goramy* (Wijayanto et al 2017a), *Litopenaeus vannamei* (Wijayanto et al 2017b) and *Oreochromis* sp. (Wijayanto et al 2018). Aquaculture bioeconomic modeling on the basis of a polynomial growth model has proven to be valid.

Seaweed growth is influenced by depth, temperature, salinity, pH, nitrate, phosphate, density of seaweed planted, and number of workers (BSN 2011; De San 2012). Depth and brightness of water influence the penetration of sunlight into the waters needed in the process of photosynthesis by seaweed. Therefore sea water temperature is influenced by water depth. The depth of the research site is around 2 meters and sunlight penetration can reach the bottom of the water. According to BSN (2011), the recommended waters location for *E. cottonii* cultivation has a depth of 2 meters. While a density of seaweed that is planted affects the adequacy of space for seaweed to grow. Workers are needed in the process of seaweed caring from weeds and pests. The well-maintained seaweed produces optimal growth. According to Chung et al (2007), the growth of seaweed is also influenced by the season. Season will affect temperature, precipitation, salinity, and NH<sub>4</sub><sup>+</sup>. According to Hasyim et al (2012), water



movement is also vital for seaweed growth relate to supplying nutrient, aiding in nutrient absorption, cleansing dirt, holding  $CO_2$  and  $O_2$  exchange.

Figure 2. The growth progress of E. cottonii.

**Conclusions**. Our research showed that the best growth model of *E. cottonii* follows the equation:  $Y = Yo + 49.73 t - 0.29 t^2$  (polynomial model) with R<sup>2</sup> of 99.7%. By using this growth model, seaweed farmers can estimate the progress of seaweed weight, and also production and profitability of *E. cottonii* cultivation. Seaweed growth models also can be used for bioeconomic modeling.

**Acknowledgements.** We would like to thank LPPM Universitas Diponegoro who has funded our research with RPI scheme. We also thank to Irma Dwi Maulina and Nur Kharimah for their support in data collection process.

#### References

Akhtar Y., Aziz F., Jabeen F., Arshad S., 2014 The effect of seaweed organic fertilizer on growth and biochemical parameters of different flowering plants. International Journal of Advanced Research 2(9):935-944.

Amri S. N., Arifin T., 2016 Adaptation strategy of seaweed cultivation to face the climate change (case study in Segoro Anakan Bay Ngadirojo, Pacitan). Forum Geografi 30(1):34-44.

BSN, 2011 [The production of *Eucheuma cottonii* with longline method]. Badan Standarisasi Nasional (BSN), 12 pp. [in Indonesian]

BTNKJ, 2019 [Statistics of Karimunjawa National Park 2019]. Balai Taman Nasional Karimunjawa (BTNKJ), 154 pp. [in Indonesian]

Buschmann A. H., Camus C., Infante J., Neori A., Israel A., Hernández-González M. C., Pereda S. V., Gomez-Pinchetti J. L., Golberg A., Tadmor-Shalev N., Critchley A. T., 2017 Seaweed production: overview of the global state of exploitation, farming and emerging research activity. European Journal of Phycology 52(4):391-406.

Chung I. C., Hwang R. L., Lin S. H., Wu T. M., Wu J. Y., SU S. W., Chen C. S., Lee T. M., 2007 Nutrients, temperature, and salinity as primary factors influencing the temporal dynamics of macroalgal abundance and assemblage structure on a reef of Du-Lang Bay in Taitung in Southeastern Taiwan. Botanical Studies 48:419-433.

De San M., 2012 The farming of seaweeds. Report: SF/2012/28, European Union, Indian Ocean Commission, 29 pp.

El-Din S. M. M., 2015 Utilization of seaweed extracts as bio-fertilizers to stimulate the growth of wheat seedlings. Egyptian Journal of Experimental Biology (Botany) 11(1):31-39.

FAO, 2016 The state of world fisheries and aquaculture 2016: contributing to food security and nutrition for all. FAO, Rome, 200 pp.

Hasyim B., Harsanugraha W. K., Marini Y., Manoppo A. K. S., 2012 Site selection of seaweed culture using spot and landsat satellite data in Pari Island. International Journal of Remote Sensing and Earth Sciences 9(2):120-127.

Hernández-Herrera R. M., Santacruz-Ruvalcaba F., Briceño-Domínguez D. R., Di Filippo-Herrera D. A., Hernández-Carmona G., 2018 Seaweeds as potential plant growth stimulants for agriculture in Mexico. Hidrobiológica 28(1):129-140.

Hussin H., Khoso A., 2017 Seaweed cultivation and coastal communities in Malaysia: an overview. Asian Fisheries Science 30:87-100.

Ismail A., Hammami W., Mensi F. Ktari E. L., 2015 Bioplastic from agar: hydrophilic and thermo-mecanical properties. Bulletin de l'Institut National des Sciences et Technologie de la Mer de Salammbô 42:17-19.

Izzati M., 2011 The role of seaweeds *Sargassum polycistum* and *Gracilaria verrucosa* on growth performance and biomass production of tiger shrimp (*Penaeus monodon* Fabr). Journal of Coastal Development 14(3):235-241.

Limi M. A., Sara L., Ola T. L., Yunus L., Suriana, Taridala S. A. A., Batoa H., Hamzah A., Fyka S. A., Prapitasari M., 2018 The production and income from seaweed farming after the sedimentation in Kendari Bay. AACL Bioflux 11(6):1927-1936.

Machmud M. N., Fadi F., Fuadi Z., Kokarkin C., 2014 Alternative fiber sources from Gracilaria sp and Eucheuma cottonii for papermaking. International Journal of Science and Engineering 6(1):1-10.

Nursidi, Ali S. A., Anshary H., Tahya A. M., 2017 Environmental parameters and specific growth of *Kappaphycus alvarezii* in Saugi Island, South Sulawesi Province, Indonesia. AACL Bioflux 10(4):698-702.

Rahim A. R., 2018 Seaweed cultivation techniques *Gracillaria verrucosa* in pond Ujungpangkah District, Gresik East Java using broadcast method. International Journal of Environment, Agriculture and Biotechnology 3(4):1305-1307.

Sunadji, Muhammad S., Tjahyono A. Riniwati H., 2014 Development strategy of seaweed aquaculture business in Kupang Regency, East Nusa Tenggara Province, Indonesia. Journal of Agricultural Studies 2(1):27-39.

AACL Bioflux, 2020, Volume 13, Issue 5. http://www.bioflux.com.ro/aacl 2556

- Surni W., 2014 [The growth of *Eucheuma cottonii* in different seawater depths in Kotania Hamlet, Eti Village, Sub-regency of West Seram, West Seram Regency]. Biopendix 1(1):92-100. [in Indonesian]
- Supriyantini E., Santosa G. W., Dermawan A., 2017 [Quality of carrageenan extract from seaweed Kappaphycus alvarezii aquaculture results in Kartini Coast and Kemojan Karimunjawa Island, Jepara Regency]. Buletin Oseanografi Marina 6(2):88-93. [in Indonesian]
- Sutharsan S., Nishanthi S., Srikrishnah S., 2014 Effects of foliar application of seaweed (*Sargassum crassifolium*) liquid extract on the performance of *Lycopersicon* esculentum Mill. in sandy regosol of Batticaloa District Sri Lanka. American-Eurasian Journal of Agricultural and Environmental Sciences 14(12):1386-1396.
- Uthirapandi V., Suriya S., Boomibalagan P., Eswaran S., Ramya S. S., Vijayanand N., Kathiresan D., 2018 Bio-fertilizer potential of seaweed liquid extracts of marine macro algae on growth and biochemical parameters of *Ocimum sanctum*. Journal of Pharmacognosy and Phytochemistry 7(3):3528-3532.
- Wakibia J. G., Ochiewo J., Bolton J. J., 2011 Economic analysis of eucheumoid algae farming in Kenya. Western Indian Ocean Journal of Marine Science 10(1):13-24.
- Wijayanto D., Kurohman F., Nugroho R. A., 2017a Model of profit maximization of the giant gourami (Osphronemus goramy) culture. Omni-Akuatika 13(1):54-59.
- Wijayanto D., Nursanto D. B., Kurohman F., Nugroho R. A., 2017b Profit maximization of whiteleg shrimp (*Litopenaeus vannamei*) intensive culture in Situbondo Regency, Indonesia. AACL Bioflux 10(6):1436-1444.
- Wijayanto D., Kurohman F., Nugroho R. A., 2018 Bioeconomic of profit maximization of red tilapia (*Oreochromis* sp.) culture using polynomial growth model. IOP Conference Series: Earth and Environmental Science 139:012040.
- Wijayanto D., Bambang A. N., Nugroho R. A., Kurohman F., 2020 Financial analysis of seaweed cultivation in Karimunjawa Islands, Indonesia. AES Bioflux 12(1):1-10.
- Yala Z. R., Sulistiawati D., Masyahoro, Nasmia, 2017 Seaweed (*Eucheuma cottonii*) growth in polyculture application. AACL Bioflux 10(5):1064-1073.
- Zamroni A., 2018 Small scale entrepreunership of seaweed in Serewe Bay, East Lombok, Indonesia: challenges and opportunities. Journal of Development and Agricultural Economics 10(5):165-175.

Received: 22 June 2020. Accepted: 21 July 2020. Published online: 15 September 2020. Authors:

Dian Wijayanto, Faculty of Fisheries and Marine Science, Universitas Diponegoro, Prof. Sudarto SH Street (Campus of Universitas Diponegoro), Semarang City, Indonesia, 50275, e-mail: dianwijayanto@gmail.com, dianwijayanto@lecturer.undip.ac.id

Azis Nur Bambang, Faculty of Fisheries and Marine Science, Universitas Diponegoro, Prof. Sudarto SH Street (Campus of Universitas Diponegoro), Semarang City, Indonesia, 50275, e-mail: azis\_undip2013@yahoo.com Ristiawan Agung Nugroho, Faculty of Fisheries and Marine Science, Universitas Diponegoro, Prof. Sudarto SH Street (Campus of Universitas Diponegoro), Semarang City, Indonesia, 50275, e-mail: ristiawan\_1976@yahoo.com, ristiawan\_1976@lecturer.undip.ac.id

Faik Kurohman, Faculty of Fisheries and Marine Science, Universitas Diponegoro, Prof. Sudarto SH Street (Campus of Universitas Diponegoro), Semarang City, Indonesia, 50275, e-mail: faikkurohman@gmail.com, faikkurohman@lecturer.undip.ac.id

This is an open-access article distributed under the terms of the Creative Commons Attribution License, which permits unrestricted use, distribution and reproduction in any medium, provided the original author and source are credited.

How to cite this article:

Wijayanto D., Bambang A. N., Nugroho R. A., Kurohman F., 2020 The growth model of *Eucheuma cottonii* cultivated in Karimunjawa Islands, Indonesia. AACL Bioflux 13(5):2551-2557.

AACL Bioflux, 2020, Volume 13, Issue 5. http://www.bioflux.com.ro/aacl 2557

## The growth model of Eucheuma cottonii cultivated in Karimunjawa Islands, Indonesia

ORIGINALITY REPORT

ORIGIN	ALITY REPORT					
SIMIL	<b>%</b> ARITY INDEX	<b>%</b> INTERNET SOURCES	<b>7%</b> PUBLICATIONS	<mark>%</mark> STUDENT P/	<b>%</b> STUDENT PAPERS	
PRIMAR	RY SOURCES					
1	Rondon Bangga Koumar	n Mogontha, Ne uwu. "Biology R i Cardinal Fish P ns, 1933 In Lemb NAN DAN KELAU	eproduction C terapogon kai oeh Strait", JUI	Of uderni RNAL	2%	
2	entrepr East Lor Opporti	i Achmad. "Sma eunership of sea mbok, Indonesia unities", Journal ural Economics,	aweed in Sere : Challenges a of Developme	and	1%	
3	Bioecor tilapia ( model "	anto, F Kurohma omic of profit m sp.) culture usin , IOP Conference mental Science,	naximization o g polynomial e Series: Earth	of red growth	<b>1</b> %	
4		n and men in sm ture in Asia", Fo			<1%	

### Organization of the United Nations (FAO), 2022 Publication

5

Ade Saputra, Muhammad Aswar Limi, Samsul Alam Fyka. "Study on The Determination of Prioritized Strategy in Developing Freshwater Fish Hatchery Business in South Konawe District", Jurnal Ilmiah Membangun Desa dan Pertanian, 2020 Publication

- 6 Nathalie Bourgougnon, Anne-Sophie Burlot, Anne-Gaëlle Jacquin. "Algae for global sustainability?", Elsevier BV, 2021 Publication
- Syahrial Nur Amri, Taslim Arifin. "Adaptation Strategy of Seaweed Cultivation to Face the Climate Change (Case Study in Segoro Anakan Bay Ngadirojo, Pacitan)", Forum Geografi, 2016 Publication
- Alejandro H. Buschmann, Carolina Camus, Javier Infante, Amir Neori et al. "Seaweed production: overview of the global state of exploitation, farming and emerging research activity", European Journal of Phycology, 2017 Publication
- 9 Jamaluddin, Muhammad Yahya, Reski Febyanti Rauf, Andi Alamsyah Rivai. " Drying

<1%

<1%

<1%

<1%

kinetics and quality characteristics of seaweed in various drying methods ", Journal of Food Processing and Preservation, 2021 Publication

<1%

10

Leila Ktari, Leila Chebil Ajjabi, Olivier De Clerck, Juan Luis Gómez Pinchetti, Céline Rebours. "Seaweeds as a promising resource for blue economy development in Tunisia: current state, opportunities, and challenges", Journal of Applied Phycology, 2021 Publication

_				
	Exclude quotes	On	Exclude matches	Off
	Exclude bibliography	On		