Gonad maturity level and somatic index of sea cucumber Acaudina sp. (caudinidae, molpadida, holothuroidea) In Delta Wulan Waters, Demak Regency, Indonesia

by Widianingsih Widianingsih

Submission date: 26-Jan-2023 10:32AM (UTC+0700)

Submission ID: 1999592869

File name: aningsih 2021 IOP Conf. Ser. Earth Environ. Sci. 919 012006.pdf (535.64K)

Word count: 3238 Character count: 15068

PAPER · OPEN ACCESS

Gonad maturity level and somatic index of sea cucumber *Acaudina* sp. (caudinidae, molpadida, holothuroidea) In Delta Wulan Waters, Demak Regency, Indonesia

To cite this article: W Widianingsih et al 2021 IOP Conf. Ser.: Earth Environ. Sci. 919 012006

View the article online for updates and enhancements.

You may also like

- Maturity Gonad Sea Cucumber Holothuria scabra Under The Month Cycle Santi Penina Tua Rahantoknam
- The Analysis of Cockle (Anadara inaequivalvis) Gonad Maturity Level in the Estuary of Banjar Kemuning River, Sedati, Sidoario
- R F Saputra, E D Masithah and P D Wulansari
- Bioactive Components of Meat Powder and Viscera-Gonad Holothuria Scabra from Terung Island Waters, Batam, Indonesia
 Sumarto and R Karnila



Gonad maturity level and somatic index of sea cucumber Acaudina sp. (caudinidae, molpadida, holothuroidea) In Delta Wulan Waters, Demak Regency, Indonesia

W Widianingsih*, R Hartati*, M T Sibero, and R T Mahendrajaya

Department of Marine Science, Diponegoro University Tembalang, Semarang Indonesia

*Corresponding author e-mail: Widia2506@gmail.com; retnohartati.undip@gmail.com

Abstract. Sea cucumber *Acaudina* sp. belongs to the family Caudinidae, Order Molpadida, Class Holothuroidea. These animals have an important role in the benthic ecosystem. The purpose of this research was to determine the gonad maturity level and Gonad Somatic Index of *Acaudina* sp. in Delta Wulan Waters, Demak Regency. In total, 64 individuals of *Acaudina* sp. were taken in April 2021 and 148 individuals were taken in May 2021. In April observation, the highest gonad maturity level for females was at level 3, while the highest gonad maturity for male was at levels 1 and 2. Furthermore, in Mei observations, the highest gonad maturity level for females was at level 2 and for males, the highest gonad maturity level was at level 3. According to April observation, values GSI (Gonad Somatic Index) has a range 0.22 - 6.09 % and for May observation, value GSI has a range 0.04 - 2.24%. Hence, there is a positive correlation between gonad weight and GSI values in sea cucumber *Acaudina* sp.

1. Introduction

Sea cucumber *Acaudina* sp. belongs to Class Holothuria, Order Molpadidae and Family Caudinidae [1,2]. This animal has an important role in the benthic ecosystem for bioturbation to make the waters more fertile, stabilize sediment, and other ecological functions that indirectly lead to high fertility rates in benthic ecosystems as indicated by the large content of chlorophyll-a in the sediment[3]. Besides ecological functions, sea cucumbers also have a high economic value for the nutraceutical industry. Due to their nutritional content such as high protein, low lipids, vitamin A, B1 (thiamine), B2 (riboflavin), B3(niacin), and various types of minerals such as calcium, magnesium, zinc, and iron [4–6]. In addition, *Acaudina* sp. also contains a lot of collagen [7].

The high exploitation of sea cucumber *Acaudina* sp. is triggered by their collagen content, antioxidants, triterpene glycosides, antibiotics, antifungal, and antivirals [8–10]. The utilization of this biota has not been carried out optimally. Hence, it is necessary to conduct further studies on the bioecology and bioprospecting of the sea cucumber *Acaudina* sp.

Studies on gonad somatic index (GSI) and gonad maturity level (GML) on the sea cucumber *Acaudina* sp. are rarely done, but for some sea cucumber such as *Holothuria scabra* has been carried out in the Langgur Waters, Small Island Kei, Southeast Maluku [11]. Nonetheless, research on the growth pattern of *Acaudina* sp. [12] and the water quality of their habitat in Delta Wulan Waters, Demak has been carried out [13]. One of the important roles of sea cucumbers in their habitat are bioturbation

Content from this work may be used under the terms of the Creative Commons Attribution 3.0 licence. Any further distribution of this work must maintain attribution to the author(s) and the title of the work, journal citation and DOI.

Published under licence by IOP Publishing Ltd

and bioremediation in benthic ecosystems [14]. However, the study of gonad maturity level (GML) and gonad somatic index (GSI) of *Acaudina* sp. from Delta Wulan Waters, Demak Regency has never been done. Therefore, this research has purpose to determine the condition of gonad maturity level and gonad somatic index of *Acaudina* sp in the Delta Wulan Waters, Demak.

2. Material and Method

2.1. Location of Sampling

Samples of sea cucumber *Acaudina* sp. were taken from 11 stations in Delta Wulan Waters, Demak Regency (Figure 1) using a fishing gear namely *garid* (bottom comb). Measurement pH, DO, salinity, and temperature were conducted *in situ* using a Water quality checker. Grab Van Vien was used to take sediment for measurement of phosphate and nitrate in the sediment.

2.2. Determine Gonad Maturity Level and Gonad Somatic Index

Gonad maturity level is a value for the development of gonad maturity and indicated by the condition of the oocyte. Gonad maturity level is to determine with physical characteristic of sperm and ovum [15–17] with modification such as (a) level 1 (intermediate tubule); (b) level 2(tubule start to grow); (c) level 3 (immature tubule); (d) level 4 (matured tubule); and, (e) level 5 (partly spawning tubule and late mature). The gonad somatic index (GSI) is a value that quantitatively describes the changes of gonads, when the gonad development occurs in the reproductive process, and when it will reach a maximum value at the time of spawning [18]

$GSI = Wg/Wb \times 100\%$

Note: GSI = Gonad Somatic Index (%); Wg = Gonad Weight; Wb = Body Weight

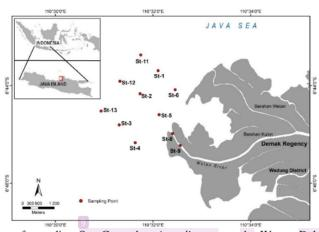


Figure 1. Location of sampling Sea Cucumber *Acaudina* sp on the Waters Delta Wulan, Demak, Central of Java, Indonesia

3. Result and Discussion

Based on the field observations, most of *Acaudina* sp. were found in a muddy and sandy habitats, with salinity range of 0-30 ppt, temperature range of 29.1 - 31.9 °C, pH value of 6.42 - 7.98, phosphate content range in sediment of 0.0003-0.0054 mg.g⁻¹ and nitrate range in sediment of 0.0057-0.035 mg.g⁻¹ (Table 1). This is still in accordance with the conditions of the Delta Wulan Waters in the measurements

of May-August 2020, where salinity value was ranged from 29.25-33.50 ppt, water temperature value ranged from 29.4-29.9 °C, DO value ranged 5.04-8.13 ppm, and pH value range was 6.05-7.56 [13].

Sampling on April 1st 2021 indicated that among of 64 *Acaudina* sp., there were 19 individuals (29.69%) did not show any visible gonad, 19 individuals (29.69%) as female and 26 individuals (40.63%) as male. While the sampling in May 3rd 2021 showed that among 148 individuals, 42 individuals (28.38%) did not show any visible gonad, 48 individuals (32.43%) as male and 58 individuals (39.19%) as female.

Table 1. Water quality in April and May 2020 at the Delta Wulan Waters, Demak

Station	Salinity (ppt)	Temperature (°C)	рН	Phosphate in Sediment (mg.gr ⁻¹)	Nitrate in Sediment (mg.gr ⁻¹)	Depth (m)
1	16 - 30	29.9 - 30.3	7.92- 7.96	0.0035 - 0.0037	0.027 - 0.028	3.5 - 7
2	24 - 27	29.8-30.3	6.44 - 6.75	0.0024 - 0.0026	0.0089 - 0.0091	4 - 6.5
3	25 - 28	29.9 - 30.4	7.33 -7.45	0.0054 - 0.0054	0.0046 - 0.0048	7.5 - 9
4	19 -30	29.8 - 30.3	6.86 - 6.88	0.0012 - 0.0013	0.0236 - 0.0256	5.5 - 5.8
5	16 - 30	29.9 - 30.2	6.42 - 6.67	0.0003 - 0.00035	0.0057 - 0.0058	2.5 - 9
6	13 -30	30.9	7.95 - 7.98	0.0003 - 0.0004	0.0057 - 0.0058	4.5 - 6
8	0 - 27	29.2 - 29.6	5.98 - 6.15	0.003 - 0.0035	0.016 - 0.017	1.5 - 4.0
9	0 - 28	29.1 - 29.7	6.51 - 6.76	0.006 - 0.005	0.031 - 0.035	2.5 - 2.0
11	22 - 30	30.7 - 31.9	7.63 - 7.67	0.004 - 0.005	0.0071 - 0.0076	9.5 10
12	26 - 29.8	29.8 - 30.7	7.2 - 7,4	0.0004 - 0.0005	0.0198 - 0.0207	9.5 -11
13	25-29	29.9 - 30.3	7.39 - 7,41	0.0005 - 0.0006	0.024 - 0.026	9.5 - 12

The result of GML observations in April indicated that GML 2 and 3 occupied the largest number the samples (Figure 2). Further observations in May 2021, gave a similar result that most of the samples had GML 2 and 3 (Figure 3). This result indicates that *Acaudina* sp. in May, June, and July have a negative allometric growth pattern in Delta Wulan Waters [13]. Furthermore, when compared with the research in the Kenjeran Waters, Surabaya, the sea cucumber *Paracaudina australis*, which is one family with *Acaudina* sp, have large numbers in GML 1, 2, and 3 in August – November 2016[16].

Based on the observations for all gonad maturity level in April 2021, the GML value was greater than in May with the highest GSI value of 5.56 (Figure 3) that increases gradually. Meanwhile, for the month of May 2021, the GSI value increased from GML 1 to 4 and in GML 5 the GSI value decreased slightly. It suggested that in GML 5 a lot of ovum and sperms have been released into the waters. As for the male sex observations, the GSI value was higher in April rather than in May (Figure 4). This is contrary to the observation of the value of the sea cucumber *Holothuria scabra* which has a higher GSI value in May compared to observations in other months in the waters of Linggur Waters, Small Kei Island, Southeast Maluku [11]

doi:10.1088/1755-1315/919/1/012006

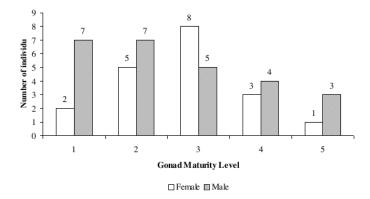


Figure 2. The number of individual females and males on April 2021 at different GML Level.

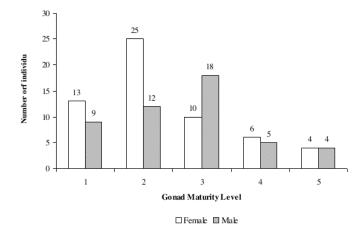


Figure 3. The number of individual females and males on May 2021 at different GML Levels.

Furthermore, the GSI value for both male and female has a GSI value that increases with the higher value of the Gonad Maturity Level (Figure 4 and 5). This is also shown by the results of research on sea cucumber *Bohadschia vitiensis* in the Red Sea Waters in Egypt showed that the higher Gonad Somatic Index (Gonad Index) value, so indicated the higher the gonad maturity level. Gonad index analysis is one of the methods for tracking reproductive maturity [19,20].

Based on observations, the GSI value of female *Acaudina* sp. in April 2021 (0.78–5.56%) was higher than in May 2021 (0.53-2.32%). Furthermore, the observation of the GSI value of male *Acaudina* sp. on April 2021 (0.6-3.12%) is greater than the GSI value of May 2021 (0.35-0.98%).

doi:10.1088/1755-1315/919/1/012006

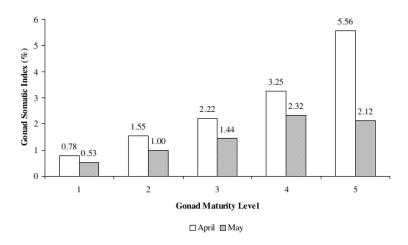


Figure 4. The GSI value of female Acaudina sp for each GML on observation April and May 2021.

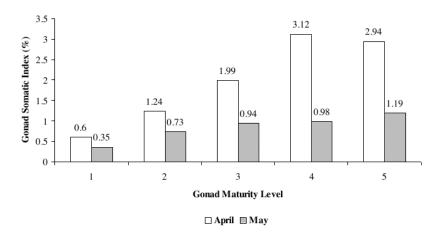


Figure 5. The GSI value of male Acaudina sp for each GML on observation April and May 2021

Based on the analysis results, there is a very a positive correlation between the value of the gonad maturity level and the GSI values for both male and female *Acaudina* sp. (Figure 6 and 7). The correlation value of GSI and GML for female *Acaudina* sp. in April and May had a positive correlation value r = 0.96 and r = 0.95. Likewise for male *Acaudina* sp., the observations of April and May have a positive correlation value with a value of r = 0.96 (Figure 7)

doi:10.1088/1755-1315/919/1/012006

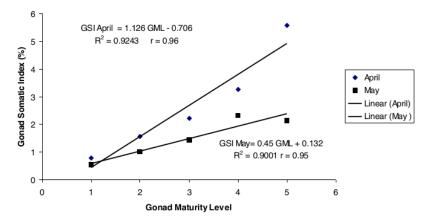


Figure 6. The correlation between GML value with GSI value of female *Acaudina* sp. on April, and May 2021.

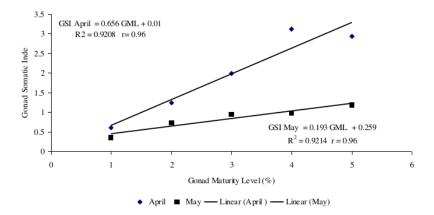


Figure 7. The correlation between GML value with GSI value of male *Acaudina* sp. on April, and May 2021.

4. Conclusions

Based on this research, there is a relationship between the gonad maturity level and the gonad somatic index. The greater the value of Gonad maturity level, so the greater the value of gonad somatic index. The correlation value of GSI and GML for female *Acaudina* sp. in April and May observations has a positive correlation with values of r = 0.96 and r = 0.95. Likewise, for the male *Acaudina* sp., the observation in April and May 2021 have a positive correlation with a value of r = 0.96.

doi:10.1088/1755-1315/919/1/012006

Acknowledgements

This research was partially funded by the research grant (No. 185-30/UN7.6.1/PP/2021.). We would like to thank LPPM Universitas Diponegoro, Ministry of Higher Education, Ministry of Education and Culture

References

- [1] Davey N and O'loughlin M 2013 The caudinid sea cucumbers of New Zealand (Echinodermata: Holothuroidea: Molpadida: Caudinidae) Zootaxa 3613 357–68
- [2] O'Loughlin P M and Ong J Y 2015 New tropical caudinid and synaptid sea cucumbers from the Johor Straits (Echinodermata: Holothuroidea). Raffles Bull. Zool. 31 292–302
- [3] Hartati R, Ambariyanto A, Zainuri M, Widianingsih W, Supriyo E and Trianto A 2019 The Concentration of Chlorophyll-C in The Bottom Sediment of Sea Cucumber Rearing Cage *IOP Conference Series: Earth and Environmental Science* vol 246 (IOP Publishing) p 12078
- [4] Chen J 2003 Overview of sea cucumber farming and sea ranching practices in China SPC bechede-mer Inf. Bull. 18 18–23
- [5] Fredalina B D, Ridzwan B H, Abidin A A Z, Kaswandi M A, Zaiton H, Zali I, Kittakoop P and Jais A M M 1999 Fatty acid compositions in local sea cucumber *Gen. Pharmacol. Vasc. Syst.* 33 337–40
- [6] Vergara W and Rodríguez A 2016 Nutritional Composition of Sea Cucumber Isostichopus sp. Nat. Resour. 7 130
- [7] Li J, Li Y, Li Y, Yang Z and Jin H 2020 Physicochemical properties of collagen from Acaudina molpadioides and its protective effects against H2O2-induced injury in RAW264. 7 cells Mar. Drugs 18 370
- [8] Mondol M A M, Shin H J, Rahman M A and Islam M T 2017 Sea cucumber glycosides: Chemical structures, producing species and important biological properties Mar. Drugs 15 317
- [9] Lawrence A J, Afifi R, Ahmed M, Khalifa S and Paget T 2010 Bioactivity as an options value of sea cucumbers in the Egyptian Red Sea Conserv. Biol. 24 217–25
- [10] Jin H-X, Xu H-P, Li Y, Zhang Q-W and Xie H 2019 Preparation and evaluation of peptides with potential antioxidant activity by microwave assisted enzymatic hydrolysis of collagen from sea cucumber acaudina molpadioides obtained from Zhejiang Province in China Mar. Drugs 17 169
- [11] Rahantoknam S P T 2017 Maturity gonad sea cucumber Holothuria scabra under the month cycle IOP Conference Series: Earth and Environmental Science vol 89 (IOP Publishing) p 12015
- [12] Widianingsih W, Nuraeni R A T, Hartati R, Endrawati H, Sugianto D N and Mahendrajaya R T 2021 Water quality in the ecosystem of sea cucumber Acaudina sp. in the Delta Wulan Waters, Central of Java, Indonesia *IOP Conference Series: Earth and Environmental Science* vol 744 (IOP Publishing) p 12097
- [13] Widianingsih W, Hartati R, Nuraeni R A T, Endrawati H and Mahendrajaya R T 2021 The growth pattern of sea cucumber Acaudina sp. from the Delta Wulan, Demak, Central Java, Indonesia IOP Conference Series: Earth and Environmental Science vol 674 (IOP Publishing) p 12037
- [14] Chary K, Aubin J, Sadoul B, Fiandrino A, Covès D and Callier M D 2020 Integrated multi-trophic aquaculture of red drum (Sciaenops ocellatus) and sea cucumber (Holothuria scabra): assessing bioremediation and life-cycle impacts Aquaculture 516 734621
- [15] Shiell G R and Uthicke S 2006 Reproduction of the commercial sea cucumber Holothuria whitmaei [Holothuroidea: Aspidochirotida] in the Indian and Pacific Ocean regions of Australia Mar. Biol. 148 973–86
- [16] Widianingsih W, Zaenuri M, Anggoro S, Kusumaningrum H P and Hartati R 2018 Preliminary study on gonad maturity stages of the sea cucumber Paracaudina australis from Kenjeran Water, Surabaya, Indonesia *IOP Conference Series: Earth and Environmental Science* vol 116 (IOP Publishing) p 12035
- [17] Widianingsih W, Zainuri M, Anggoro S, Kusumaningrum H P and Hartati R 2018 Relationship

doi:10.1088/1755-1315/919/1/012006

- Between Stage of Gonad Maturity and Level of Osmotic Work of Sea Cucumber, Paracaudina australis *Ilmu Kelaut. Indones. J. Mar. Sci.* **23** 63–8
- [18] Effendie M . 1979 Metode biologi perikanan (Bogor: Yayasan Dewi Sri)
- [19] Omar H A, Razek F A A, Rahman S H A and El Shimy N A 2013 Reproductive periodicity of sea cucumber Bohadschia vitiensis (Echinodermata: Holothuroidea) in Hurghada area, Red Sea, Egypt Egypt. J. Aquat. Res. 39 115–23
- [20] Keshavartz M, Mohammadikia D, Dabbagh A R and E. K 2012 Reproductive biology of sea cucumber for successful breading. A review Anim. Prod. Res. Adv. 2 208–13

Gonad maturity level and somatic index of sea cucumber Acaudina sp. (caudinidae, molpadida, holothuroidea) In Delta Wulan Waters, Demak Regency, Indonesia

ORIGINALITY REPORT

17% SIMILARITY INDEX

%
INTERNET SOURCES

17%
PUBLICATIONS

% STUDENT PAPERS

PRIMARY SOURCES

Sumarto, R Karnila. "Bioactive Components of Meat Powder and Viscera-Gonad Holothuria Scabra from Terung Island Waters, Batam, Indonesia", IOP Conference Series: Earth and Environmental Science, 2022

6%

Publication

W Widianingsih, M Zaenuri, S Anggoro, H P Kusumaningrum, R Hartati. "Characteristic sediment and water column chlorophyll-a in the sea cucumber's sp. habitat on the Kenjeran Water, Surabaya ", IOP Conference Series: Earth and Environmental Science, 2018

5%

S Adibrata, N I Bahtera, R P Astuti, F Arkan.
"The perception level on the impact of integrated livestock-fish production systems towards the environmental pollution", IOP Conference Series: Earth and Environmental Science, 2021

2%

Publication

Fisheries and Aquatic Research, 2019

Publication

Bordbar, Sara, Farooq Anwar, and Nazamid Saari. "High-Value Components and Bioactives from Sea Cucumbers for Functional Foods—A Review", Marine Drugs, 2011.

%

Publication

Y H Ramadhani, R Susanti. "Dynamics land cover changes of Wulan Delta in 2003-2017 approach by remote sensing technology", IOP Conference Series: Earth and Environmental Science, 2020

<1%

Publication

Jean-François Hamel, Igor Eeckhaut, Chantal Conand, Jiamin Sun, Guillaume Caulier, Annie Mercier. "Global knowledge on the commercial sea cucumber Holothuria scabra", Elsevier BV, 2022

<1%

Publication

Abdeljallil BAHIDA et al.. "Reproductive activity of three sea cucumber species Holothuria forskali, Holothuria sanctori and Holothuria tubulosa in WSW Alboran Sea, M'diq Bay, Morocco", Egyptian Journal of Aquatic Biology and Fisheries, 2022

<1%

Fitri Wijarini, Muhammad Abrar Putra Siregar, Aidil Adhani, Nur Elisia, Susi Yantika Siahaan, Jamardi Sinaga. "Diversity and Habitat Preferences of Orchids in Tarakan Forest", IOP

<1%

Conference Series: Earth and Environmental Science, 2022

Publication

Exclude quotes On Exclude matches Off

Exclude bibliography On

Gonad maturity level and somatic index of sea cucumber Acaudina sp. (caudinidae, molpadida, holothuroidea) In Delta Wulan Waters, Demak Regency, Indonesia

GRADEMARK REPORT	
FINAL GRADE	GENERAL COMMENTS
/0	Instructor
PAGE 1	
PAGE 2	
PAGE 3	
PAGE 4	
PAGE 5	
PAGE 6	
PAGE 7	
PAGE 8	
PAGE 9	