# Robust model predictive control for inventory system with uncertain demand using linear matrix inequalities

by R. Heru Tjahjana

Submission date: 20-Nov-2020 06:37PM (UTC+0700) Submission ID: 1452138186 File name: ystem\_with\_uncertain\_demand\_using\_linear\_matrix\_inequalities.pdf (660.63K) Word count: 2975 Character count: 15165

# PAPER · OPEN ACCESS

Robust model predictive control for inventory system with uncertain demand using linear matrix inequalities

To cite this article: Widowati et al 2018 J. Phys.: Conf. Ser. 1025 012089

View the article online for updates and enhancements.

# Related content

- Effective production planning for purchased part under long lead time and uncertain demand: MRP Vs demanddriven MRP

M J Shofa, A O Moeis and N Restiana

 Designing Intelligent Secure Android Application for Effective Chemical Inventory Mohd Afizi Mohd Shukran, Muhammad Naim Abdullah, Mohd Nazri Ismail et al.

- <u>Study of Intelligent Secure Chemical</u> <u>Inventory Management System</u> Mohd Afizi Mohd Shukran, Muhammad Naim Abdullah, Mohd Nazri Ismail et al.



Bringing you innovative digital publishing with leading voices to create your essential collection of books in STEM research.

Start exploring the collection - download the first chapter of every title for free.

This content was downloaded from IP address 182.255.4.244 on 12/02/2020 at 02:21

ISNPINSA-7

IOP Publishing

IOP Conf. Series: Journal of Physics: Conf. Series 1025 (2018) 012089 doi:10.1088/1742-6596/1025/1/012089

# Robust model predictive control for inventory system with uncertain demand using linear matrix inequalities

Widowati<sup>1, \*)</sup>, R. Heru Tjahjana<sup>2</sup>, Sutrisno<sup>3</sup>, and Aditya Saputra<sup>4</sup> <sup>1, 2, 3, 4</sup>Department of Mathematics, Faculty of Science and Mathematics, Diponegoro

University, Jl. Prof Soedarto SH, Semarang 50275, Central Java, Indonesia.

\*)corresponding author's e-mail: wiwied.mathundip@gmail.com, widowati math@undip.ac.id

Abstract. In this paper, we develop an optimal control strategy on inventory system 24 ith uncertain demand. To deal with these uncertainties we use 16 synthesis of robust model predictive control with linear matrix inequalities. The goal is to minimize the difference between the prediction and the reference trajectory subject to the objective function of each period, based on the input and output constraints. Using standard techniques, the optimizati problem that minimizes the difference between the prediction and the reference trajectory, is reduced to a convex optimization problem involving linear matrix inequalities (LMIs). We provide numerical simulations on this system using MATLAB and then observe how robust predictive control models produce optimized strategy at the inventory level. In the simulation results, robust predictive control models provide an optimal strategy for controlling inventory levels with minimum total cost and inventory levels following inventory levels on issues.

Keywords : inventroy optimal strategy, uncertain demand, linear matrix inequalities, convex optimization.

# 22 Introduction

Predictive Control Method is one of the control strategies that are being developed in various sectors. Predictive control is a method based on optimization to control is system suitable to solve the problem of state stabilization and tracking. The main advantage of predictive control is its ability to handle input and state constraints. The reason that predictive control at any instant time of a set of future control signals is calculated by minimizing an objective function for a finite horizon considered in the current state. However, standard predictive control formulations do not directly consider the model of uncertainty and disturbance. Therefore, researchers continue to develop to solve the problem of uncertainty, one of which uses robust predictive control strategy.

In industrial issues, control strategies are often used to establish a policy that minimizes operational costs. There are many things that can be optimized in logistics and supply chain management but there are two most important operational costs of buying raw materials and storage costs [1, 2]. Inventories of raw materials in warehouses are used to meet future demand and for the purposes of inventory level control, inventory levels must be controlled with optimal strategies. The first thing to do is to formulate a mathematical model of inventory levels. Then, it can be controlled by using several control methods to determine the optimal strategy. The basic mathematical model of a product inventory system is proposed in [3] where the model is in a linear dynamic system and the optimal strategy is determined by a linear square control method. For single supply systems and multi-supplier



Content from this work may be used under the terms of the Creative Commons Attribution 3.0 licence. Any further distribution of this work must maintain attribution to the author(s) and the title of the work, journal citation and DOL Published under licence by IOP Publishing Ltd 1

ISNPINSA-7	IOP Publishing
IOD Could Series Learned of Division Could Series 1025 (2018) 012080	1-1-10 1000/17/0 6506/1005/1/010000

IOP Conf. Series: Journal of Physics: Conf. Series 1025 (2018) 012089 doi:10.1088/1742-6596/1025/1/012089

supplies, the optimal strategy for controlling these inventories is presented by [4]. How to review supplies in the supply chain for multi-supplier cases is described in [5, 6] and this gives a mathematical model of the periodic review inventory system. The optimal policy for a one-period inventory system is considered in [7]. It was solved by assuming the cost of containment and lack of convex function. Another method of controlling an inventory system is the particle swarm optimization algorithm performed in [8]. Several studies have resulted in an optimal strategy for controlling inventory on many specified manufacturers, for example, the inventory policies in pharmaceutical systems and applies ble to other manufactures with some adjustments [9]. Sutrisno and Wicaksono [10] proposed about optimal strategy for multi-product inventory system with supplier. In the other hand, predictive control for linear and hybrid system have been published by some researchers [11, 12, 13]. Further, for an uncertain demand supply, an optimal policy for inventory systems with highly uncertain demand have been published by Gallego, et.al [14]. Furthermore, Sutrisno, et.al [15] proposed an optimal strategy for inventory control problem where a demand and purchasing cost parameters are random.

In this paper, we perform an optimal strategy to control the inventory level of a single product inventory system with 20 dom demand so that the total cost will be minimized. The optimal strategy is calculated by using a robust predictive control model for inventory system with uncertain demand using linear matrix inequalities. We provide numerical simulations for this inventory system by using the model predictive control toolbox. Simulation results is given to propose how the model robust predictive control method generates the optimal strategies and how the dynamic of the stock level is compared to the desired level given by the decision maker.

### 2. Mathematical Modeling

y(

This discussion describes the mathematical model of a single product inventory system with a single supplier and a random demand. The inventory model is presented in the form of a state space and then we determine an optimal control using Robust MPC algorithm. Suppose y(k) is the inventory level of a product (goods) in the warehouse in a time period of observation k. The dynamics of supply y depend on goods coming from suppliers and demand d. Suppose that u(k) is the number of goods coming from the warehouse in the period k. Inventory dynamic y(k) in the warehouse can be expressed as

$$\begin{aligned} \mathbf{k} &= u(0) + u(1) + u(2) + \dots + u(k - L_p - 1) - \beta_1 d - \beta_2 d - \beta_3 d \dots - \beta_{k-1} d, \\ &= u(0) + u(1) + u(2) + \dots + u(k - L_p - 1) - (\beta_1 d + \beta_2 d + \beta_3 d \dots + \beta_{k-1} d), \\ &= \sum_{j=0}^{k-L_p - 1} u(j) - \sum_{j=1}^{k-1} \beta_j d, \end{aligned}$$

where *d* is demand that depends on uncertainty  $\beta$ .  $L_p$  is time delay on the delivery of goods from the supplier to the warehouse. The target inventory level is the number of demands in the first state variable denoted as  $x_{d1}(k) = y_d(k)$  and  $x_j(k) = u(k - L_p + j)$  for  $j = 2, 3, ..., L_p + 1$ , then can be presented into the following system of state space system,

$$3 
x_1(k+1) = x_1(k) + x_2(k) - \beta d(k) 
x_2(k+1) = x_3(k) 
x_3(k+1) = x_4(k) 
\vdots 
x_{(n-1)}(k+1) = x_n(k) 
x_n(k+1) = u(k)$$

or can be presented into the state space system as follows:

ISNPINSA-7

IOP Publishing

IOP Conf. Series: Journal of Physics: Conf. Series 1025 (2018) 012089 doi:10.1088/1742-6596/1025/1/012089

$$\begin{bmatrix} x_{1}(k+1) \\ x_{2}(k+1) \\ x_{3}(k+1) \\ \vdots \\ x_{(n-1)}(k+1) \\ x_{n}(k+1) \end{bmatrix} = \begin{bmatrix} 1 & 1 & 0 & 0 & \cdots & 0 \\ 0 & 0 & 1 & 0 & \cdots & 0 \\ 0 & 0 & 0 & 1 & \cdots & 0 \\ \vdots & \vdots & \vdots & \vdots & \ddots & \vdots \\ 0 & 0 & 0 & 0 & \cdots & 1 \\ 0 & 0 & 0 & 0 & \cdots & 0 \end{bmatrix} \begin{bmatrix} x_{1}\binom{k}{13} \\ x_{2}(k) \\ \vdots \\ x_{3}(k) \\ \vdots \\ x_{(n-1)}(k) \\ x_{n}(k) \end{bmatrix} + \begin{bmatrix} 0 & -\beta \\ 0 & 0 \\ 0 & 0 \\ \vdots \\ \vdots \\ 0 & 0 \\ 1 & 0 \end{bmatrix} \begin{bmatrix} u(k) \\ d(k) \end{bmatrix},$$

$$y(k) = \begin{bmatrix} 1 & 0 & 0 & \cdots & 0 & 0 \end{bmatrix} \begin{bmatrix} x_{1}(k) \\ x_{2}(k) \\ x_{3}(k) \\ \vdots \\ x_{(n-1)}(k) \\ x_{n}(k) \end{bmatrix}.$$

The purpose of this problem is to minimize the total cost and to know the inventory level y

approaching the desired inventory level, so as to minimize the value between y and  $y_d$  by using the following objective function,

$$\min_{u} J(x,u) = \sum_{j=0}^{k-1} \left( \left[ y(j) - y_{d} \right]^{T} R \left[ y(j) - y_{d} \right] + Qu(j) \right),$$

with constraints

 $0 \le u_k \le S_c,$ 

 $0 \leq y_k \leq W_c,$ 

where  $S_c$  is maximum capacity of suppliers and  $W_c$  is the maximum capacity of the warehouse.

### 3. Linear Matrix Inequalities

The problem of optimal control on systems with uncertainty structures bounded by boundary norms can be solved using LMI (Linear Matrix Inequalities) approach. Furher, we proposed about the relationship between control theory and LMI. The formulation of the problem no longer leads to quadratic problems, but rather leads to the LMI optimization problem which is a convex problem. The following is explained about LMI. Linear Matrix Inequality is an inequality matrix with form

$$F(u) = F_0 + \sum_{i=1}^{t} v_i F_i \ge 0,$$

with  $F_i$  is a symmetric matrix, and  $v_i$  is the scalar variable appears in affine inequality. It is clear that one set of LMIs,  $F_1(v) \ge 0, \dots, F_m(v) \ge 0$  equal to one LMI, is obtained by arranging all matrices into one block-diagonal matrix. The most important thing in the LMI is the type of optimization problem, i.e. LMI,  $F(v) \ge 0$  that is a convex problem. Many convex problems can be written in this form [9], and an efficient algorithm to solve such problems. Specifically, if,  $Q(v) = Q(v)^T$ ;  $R(v) = R(v)^T$  and Q(v), R(v), S(v) depend affinely on v, then the inequalities

$$Q(v) > 0,$$
  
 $R(v) - S(v)^T Q(v)^{-1} S(v) \ge 0,$ 

is equivalent to LMI

IOP Publishing

ISNPINSA-7

IOP Conf. Series: Journal of Physics: Conf. Series 1025 (2018) 012089 doi:10.1088/1742-6596/1025/1/012089

$$\begin{bmatrix} Q(v) & S(v) \\ S(v)^T & R(v) \end{bmatrix} \ge 0.$$

Let, the quadratic programming convex problem 4

$$\min_{x} x^{T} \frac{Qx+q^{T}x+r}{Ax \ge b}$$
 subject to

is equivalent to

$$\min_{\gamma,x} \gamma \text{ subject to } \begin{cases} \gamma - x^T Q x - q^T - r \ge 0, \\ A x \ge b, \end{cases}$$

which is equivalent to

$$\min_{\gamma,x} \gamma$$
 subject to

$$\begin{bmatrix} I & Q^{1/2}x \\ x^T Q^{1/2} & \gamma - q^T x - r \end{bmatrix} \ge 0 \quad \text{and} \quad \begin{bmatrix} (Ax-b)_1 & \cdots & 0 \\ \vdots & \ddots & \vdots \\ 0 & \cdots & (Ax-b)_m \end{bmatrix} \ge 0.$$

# 4. Numerical Simulation

The inventory system used is a single product inventory system and a single supplier with time delivery of goods from time of order is  $L_p = 2$ , and in this case the equation system is given uncertainty  $\beta$ , with  $\beta \in [0,1]$ . Then it can be written in polytope form as follows,

$$A = \begin{bmatrix} 1 & 1 & 0 \\ 0 & 0 & 1 \\ 0 & 0 & 0 \end{bmatrix}, B_0 = \begin{bmatrix} 7 & -1 \\ 0 & 0 \\ 1 & 0 \end{bmatrix}, B_1 = \begin{bmatrix} 0 & 0 \\ 0 & 0 \\ 1 & 0 \end{bmatrix}, B_2 = \begin{bmatrix} 0 & -0.5 \\ 0 & 0 \\ 1 & 0 \end{bmatrix}, B_3 = \begin{bmatrix} 0 & -0.75 \\ 0 & 0 \\ 1 & 0 \end{bmatrix}, C = \begin{bmatrix} 1 & 0 & 0 \end{bmatrix}, D = \begin{bmatrix} 0 & 0 \end{bmatrix},$$

which can be expressed in the polytope matrix

$$S(k) \in \operatorname{Co} \{ S_1, S_2, S_3, S_4 \} = \left\{ \sum_{i=1}^4 \alpha_i S_i : \alpha_i \ge 0, \sum_{i=1}^4 \alpha_i = 1 \right\}$$
$$S_1 = \begin{bmatrix} A & B_1 \\ C & D \end{bmatrix}, S_2 = \begin{bmatrix} A & B_1 \\ C & D \end{bmatrix}, S_3 = \begin{bmatrix} A & B_2 \\ C & D \end{bmatrix}, S_4 = \begin{bmatrix} A & B_3 \\ C & D \end{bmatrix}.$$

The above system is a real system used to obtain an inventory system with random demand. While to predict the nominal system used as follows,

$$\overline{k+1} = A_o x(k) + B_o u(k),$$
  
$$\overline{y(k)} = Cx(k) + Du(k),$$

where

$$A_0 = \begin{bmatrix} \mathbf{1} & \mathbf{1} & 0 \\ 0 & 0 & 1 \\ 0 & 0 & 0 \end{bmatrix}, B_0 = \begin{bmatrix} 0 & -1 \\ 0 & 0 \\ 1 & 0 \end{bmatrix}, C = \begin{bmatrix} 1 & 0 & 0 \end{bmatrix}, D = \begin{bmatrix} 0 & 0 \end{bmatrix}$$

Based on the calculation using MATLAB it is known that the controlability matrix  $(A_0, B_0)$  has fullrow rank that is 3. In addition, the observability matrix  $(C, A_0)$  has full colum rank that is 3. So it can ISNPINSA-7 IOP Publishing IOP Conf. Series: Journal of Physics: Conf. Series **1025** (2018) 012089 doi:10.1088/1742-6596/1025/1/012089

be concluded that the system used can be controlled and observed. Then the system is applied in the inventory problem to obtain optimal output that is the optimal inventory level in the warehouse.

Given the following inventory issues: suppose that the cost of re-supply the product in the shipment per unit of product is 100 and the storage cost per product unit is 30. The supplier may ship items up to 2000 units per period of the appointment and the storage capacity is 5000 units. Based on the given problem, we get the mathematical model formulation of objective function as follows

$$\min_{u} J(x,u) = \sum_{j=0}^{k-1} \left( \left[ y_{k} - y_{d} \right]^{T} 30 \left[ y_{k} - y_{d} \right] + 100 u_{k} \right)$$

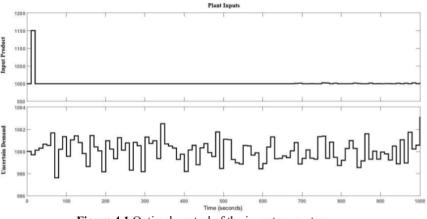
with constraints,

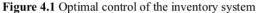
 $0\leq u_k\leq 2000,$ 

# $0 \leq y_k \leq 5000.$

Calculation to determine optimal control or in other words optimal order quantity to minimize operational cost is done using MPC Controller toolbox in MATLAB 2015b. the calculation is done by supposing the inventory level at the beginning of the period is 0, and the demand has the Gaussian distribution with the initial condition is 1000 units.

The simulation performed illustrates the two system inputs shown in Figure 3.1, the first being the product level arriving at the optimal warehouse (shipment) of 1150 units at the beginning of the observation period and stable afterwards at the level of 1000 units until the end of the observation period. Second, it is described the spread of demand uncertainty according to the Gaussian probability distribution with an initial value of 1000 units.





From Figure 3.2 is shown that the output has an optimal value, it indicates that the optimal inventory level in the warehouse that is stable in the setpoint circle is 4000 units.

ISNPINSA-7

#### IOP Publishing

IOP Conf. Series: Journal of Physics: Conf. Series 1025 (2018) 012089 doi:10.1088/1742-6596/1025/1/012089

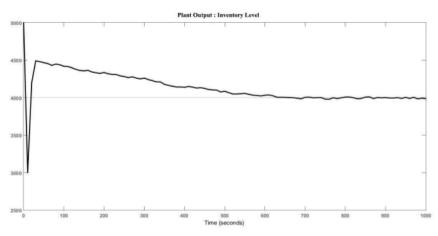


Figure 4.2 The output: inventory level of the product

The optimal inventory level is obtained from two system inputs namely the level of product input into the warehouse (shipment) and the number of orders from consumers that the number is uncertain. In accordance with the simulation results using MATLAB, it can be concluded that the level of supply of products to the warehouse of 1150 units of products in the early period and 1000 units of products each period further up to the 30th observation period, with the level of product inventory in the warehouse of 4000 units. Due to the cost to re-supply of 100 per unit of product and storage cost of 30 per unit of product, the estimated minimum purchase and storage costs corresponding to (3.147) to period k = 30 can be calculated as follows

$$\begin{split} O_c &= \sum_{j=0}^{29} (P_c + H_c) u_j = \sum_{k=0}^{29} Q_c u_j, \\ &= (100 + 30) \times 1150 + \sum_{j=1}^{29} (100 + 30) \times 1000, \\ &= (130 \times 1150) + (130 \times 29 \times 1000), \\ &= 150000 + 3770000, \\ &= 3920000. \end{split}$$

Thus, the cost of purchase (shipment) and product storage for 30 periods amounted to 3.92 million.

#### 5. Concluding Remarks

In this work, the robust model predictive control was used to determine the optimal strategy for controlling the single product multi-period inventory system with uncertain demand. The formulated dynamics of this system was presented the dynamic of the stock level of the product in this inventory system. A numerical simulation was performed in model predictive toolbox in MATLAB. From the simulation results, we find that the stock level for the product approached the desired level well.

## Acknowledgement

This work was supported by DIPA PNBP Diponegoro University under Professorship Research Program 2017.

# ISNPINSA-7

IOP Publishing

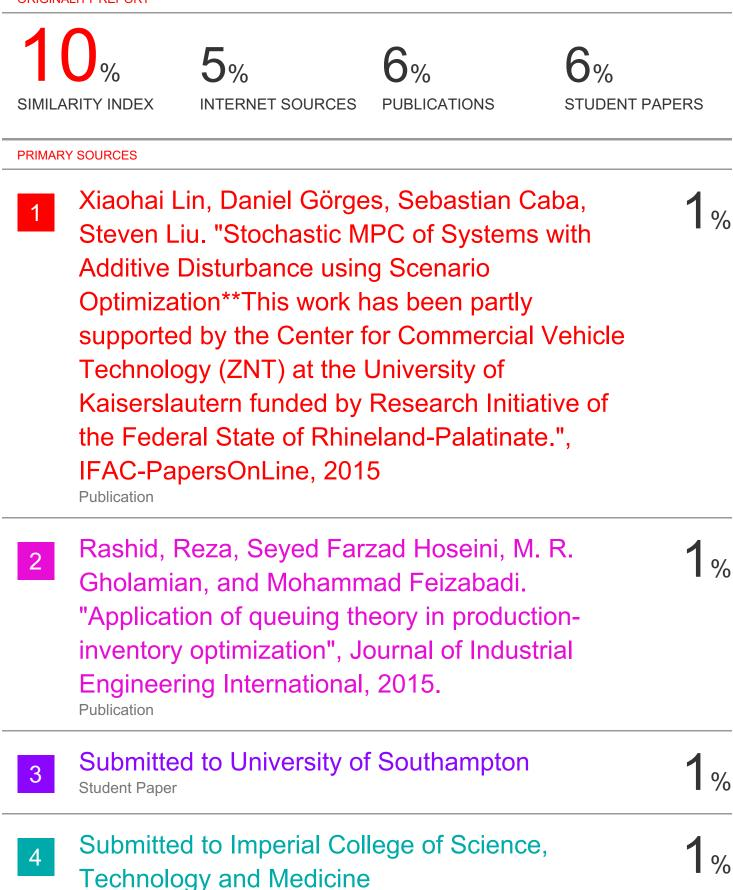
IOP Conf. Series: Journal of Physics: Conf. Series 1025 (2018) 012089 doi:10.1088/1742-6596/1025/1/012089

# References

- [1] M. Christopher, Logistics & Supply Chain Management, Great Britain: Pearson Education Limited, 2011.
- [2] C. C. Kafoglis, Maximize competitive advantage with a supply, *Hydrocarbon Processing*, pp. 47-50, 1999.
- [3] P. Ignaciuk and A. Bartoszewicz, Linear-quadratic Optimal Control Strategi for Periodic-review Perishable System, *IEEE Transaction on Control Systems Technology*, vol. 20, pp. 1400-1407, 2010.
- [4] Y. Arda and J.-C. Hennet, Inventory control in a multi-supplier system, Int. J. Production Economics, vol. 104, pp. 249-259, 2006.
- [5] S. Minner, Multiple-supplier inventory models in supply chain management: A review, Int. J. Production Economics, Vols. 81-82, pp. 265-279, 2003.
- [6] Wenling Wang, Daniel E. Rivera and Karl G. Kempf, Model predictive control strategies for supply chain management in semiconductor manufacturing, *International Journal of Production Economics*, vol. 107, pp. 56-77, 2007.
- [7] B. Yang, L. Sui and P. Zhu, Research on Optimal Policy of Single-Period Inventory Management with Two Suppliers, *The Scientific World Journal*, vol. 2014, p. 5, 2014.
- [8] S. M. Mousavi, S. Niaki, A. Bahreininejad and S. N. Musa, Multi-Item Multiperiodic Inventory Control Problem with Variable Demand and Discounts: A Particle Swarm Optimization Algorithm, *The Scientific World Journal*, vol. 2014, p. 16, 2014.
- [9] W. Guerrero, T. Yeung and C. Guéret, "Joint-optimization of inventory policies on a multiproduct multi-echelon pharmaceutical system with batching and ordering constraints, *European Journal of Operational Research*, vol. 231, pp. 98-108, 2013.
- [10] Sutrisno and Purnawan Adi Wicaksono, Optimal Strategy for Multi-product Inventory System with Supplier, in *Industrial Engineering and Service Science 2015*, Indonesia, 2015.
- [11] J. Maciejowski, Predictive Control with Constraints, Prentice Hall, 2002.
- [12] F. Borrelli, A. Bemporad and M. Morari, Predictive Control for linear and hybrid systems, 2011.
- [13] Sutrisno, Widowati, and D. A. Munawwaroh, Hybrid Mathematical Model of Inventory System with Piecewise Holding Cost and Its Optimal Strategy, *International Conference on Advanced Mechatronics Intelligent Manufacture and Industrial Automation (I CAMIMIA)*, pp. 29-33, 2015.
- [14] Guillermo Gallego, Kaan Karticioglu and Bala Ramachandran, Inventory management under highly uncertain demand, *Operation Research Letters*, vol. 35, pp. 281-289, 2007.
- [15] Sutrisno, Widowati, and Solikhin, Optimal Strategy for Integrated Dynamic Inventory Control and Supplier Selection in Unknown Environment via Stochastic Dynamic Programming, *Journal* of Physics: Conference Series, vol. 725, pp. 1-6, 2016.

# Robust model predictive control for inventory system with uncertain demand using linear matrix inequalities

ORIGINALITY REPORT



5	www.tinbergen.nl Internet Source	1%
6	control.disp.uniroma2.it	<b>&lt;1</b> %
7	eprints.nottingham.ac.uk Internet Source	<1%
8	www.dcsc.tudelft.nl Internet Source	<1%
9	ethesys.library.ttu.edu.tw	<1%
10	Submitted to Regis University Student Paper	<1%
11	Submitted to Universitas Diponegoro Student Paper	<1%
12	Submitted to Cork Institute of Technology Student Paper	<1%
13	Liang, Y "Estimation of time-varying time delay and parameters of a class of jump Markov nonlinear stochastic systems", Computers and Chemical Engineering, 20031215 Publication	<1%
14	Hesham K. Alfares, Rio Turnadi. "Lot sizing and supplier selection with multiple items, multiple	<1%

14 supplier selection with multiple items, multiple periods, quantity discounts, and backordering",

# Computers & Industrial Engineering, 2018

Publication

15	math.fsm.undip.ac.id	< <b>1</b> %
16	Submitted to University of Bristol Student Paper	< <b>1</b> %
17	rudy.negenborn.net Internet Source	< <b>1</b> %
18	arxiv.org Internet Source	<1%
19	Ignaciuk, P "Linear-quadratic optimal control strategy for periodic-review inventory systems", Automatica, 201012 Publication	< <b>1</b> %
20	sintadev.ristekdikti.go.id	<1%
21	www.intelligence.tuc.gr Internet Source	<1%
22	Krzysztof Patan, Jozef Korbicz. "Nonlinear model predictive control of a boiler unit: A fault tolerant control study", 2010 Conference on Control and Fault-Tolerant Systems (SysTol), 2010 Publication	<1%

23	Submitted to University of Stellenbosch, South	<1%
20	Submitted to University of Stellenbosch, South Africa	<b>\</b>   %

Student Paper

24	Submitted to Higher Education Commission	<1%
	Pakistan	

Student Paper

Exclude quotes	Off	Exclude matches	Off
Exclude bibliography	Off		